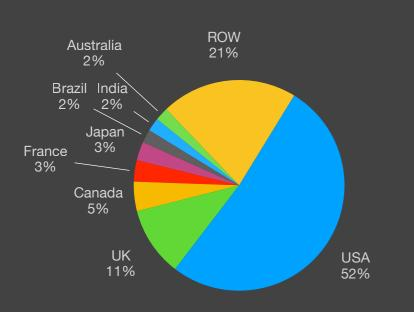
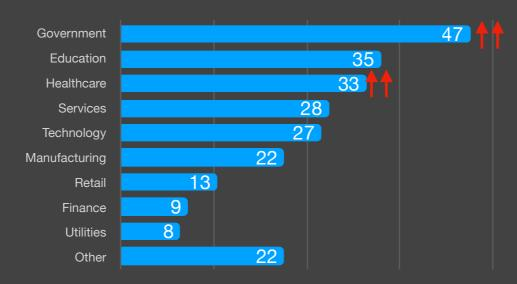
In October we recorded 24 reported ransomware incidents, down from 40 in October 2020. This month saw new entries from criminal gangs Everest and Desorden and some notable attacks including Graff Diamonds in the UK. An attack on the Ferrara Candy Co. threatened supplies of Halloween staples such as candy corn, while multi-billion dollar dairy foods company Schreiber also had their production knocked offline following an attack.

### Ransomware by Country



# Ransomware by Industry



### **Key Trends**

Average ransomware payment

US\$139,739 +2.3% from Q2/21

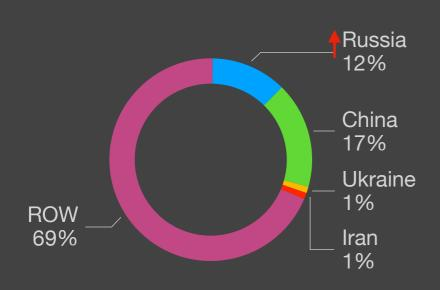


78% of all attacks use PowerShell

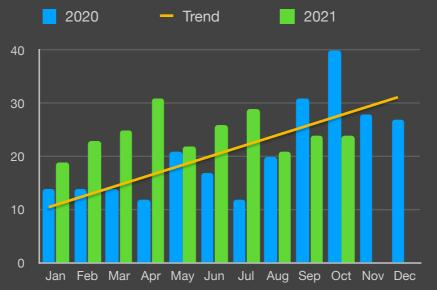


83.3% of attacks threaten to exfiltrate data

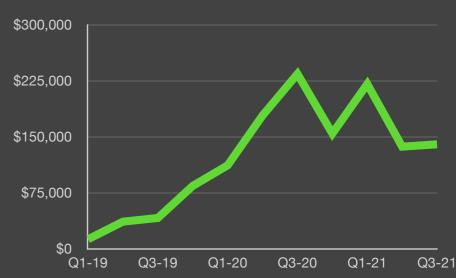
#### Ransomware Exfiltration



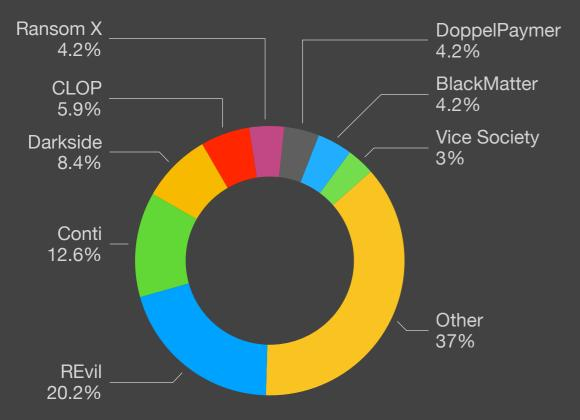
### Ransomware Trend by Month



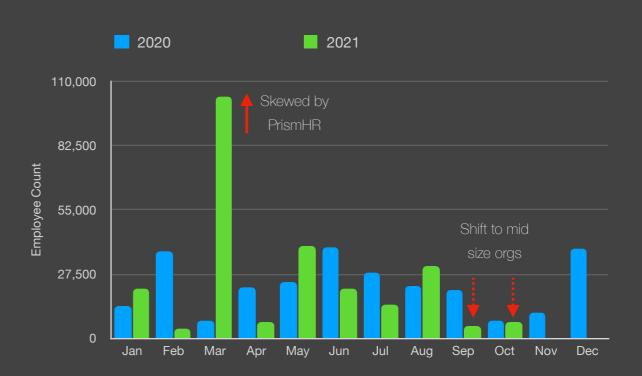
# Average Ransom Payout<sup>1</sup>



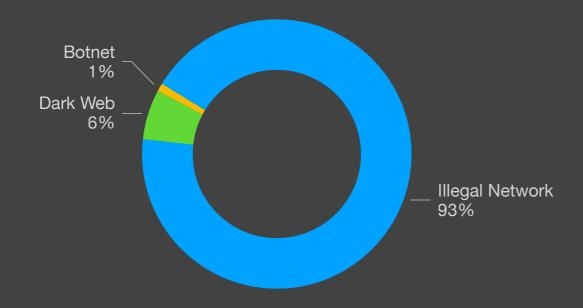
# Threats by Variant



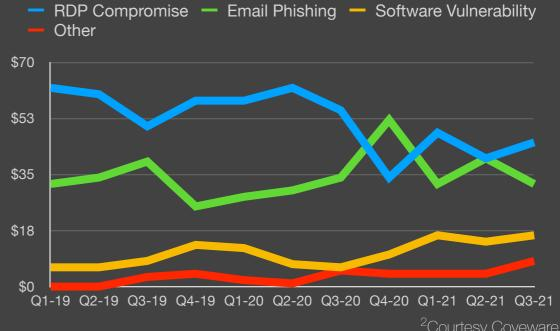
# Average Size of Organization



# Ransomware Exfiltration Techniques



### Common Attack Vectors<sup>2</sup>



<sup>2</sup>Courtesy <u>Coveware</u>



### Methodology

- This report was generated in part from data collected by <u>BlackFog Enterprise</u> over the specified report period. It highlights significant events that prevented or reduced the risk of ransomware or a data breach and provides insights into global trends for benchmarking purposes. This report contains anonymized information about data movement across hundreds of organizations and should be used to assess risk associated with cybercrime.
- Industry classifications are based upon the <u>ICB classification</u> for Supersector used by the New York Stock Exchange (NYSE).
- All recorded events are based upon data exfiltration from the device endpoint across all major platforms.